

1. Technical details

Size H: 140cm, D: 80cm

Weight 18 kg

Lamp type PL warm white OR LED incl.

Supply voltage 230V AC
Power max.

Power max.RGB 35 W
Pr rating SO1 indoor IP20
IP rating SO1 outdoor IP65
Protection class 1
Certification CE

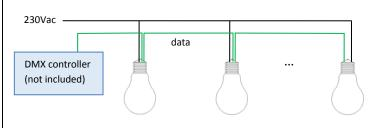
Mounting ceiling rose, suspension elements + cable included

Only hang from a solid base using the appropriate fixing materials.

Do not hang above a source of heat.

Always switch off electricity preceding connection Only to be connected by authorized persons. Version White: Cable 3x1.5mm² OR 5x1.5mm² when DALI or 1-10V dimming. 230Vac Wersion RGB Remote control 230Vac Cable 3x1.5 for 230Vac color light. Cable DMX or FTP for RGB data

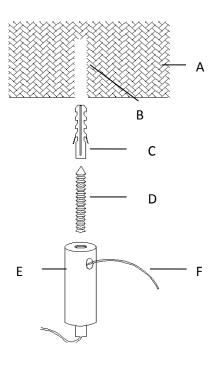
Version RGB DMX control

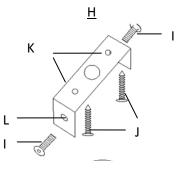


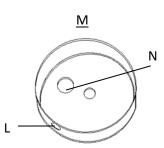
- ° Cable 3x1.5 for 230Vac color light.
- ° Cable DMX or FTP for RGB data

3. Installation

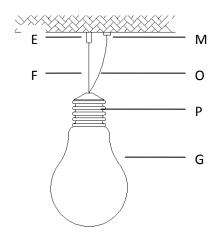
- ° Attach the plug to the ceiling
- ° Twist the supplied screw in the plugs
- ° Twist metal suspension elements (SE) in the screws
- ° Pull steel cable trough the little hole at the bottom of the SE. To pull back the steel cable; push the pin below and pull the steel cable at the same time
- ° Remove the metal holder from the rosette and screw into the ceiling
- ° Pull the electric cable trough the hole in the rosette and connect
- ° Re-attach rosette to holder

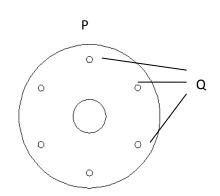






- A. ceiling
- B. hole
- C. plug
- D. screw
- E. metal suspension element
- F. steel cable
- G. SO1
- H. metal holder rosette
- I. bolt
- J. screw
- K. hole screw
- L. hole bolt
- M. rosette
- N. hole electric cable
- O. electric cable
- P. cover





4. Replacing PL lamps

Remove the 6 bolts (Q) from the cover (P), take the cover of the SO1, and replace the PL dulux 55W by a new one.

5. Warranty

Eden Design's warranty obligations for this product are limited to the terms set forth below:

Eden Design, warrants this Eden Design-branded product against defects in materials and workmanship under normal use for a period of TWO (2) YEAR from the date of retail purchase by the original end-user purchaser ("Warranty Period"). If a defect arises and a valid claim is received within the Warranty Period, at its option and to the extent permitted by law, Eden Design will either (1) repair the defect at no charge, using new or parts equivalent to new in performance and reliability, (2) exchange the product with a product that is new or equivalent to new in performance and reliability and is at least functionally equivalent to the original product. Eden Design may request that you replace defective parts with new or refurbished user-installable parts that Eden Design provides in fulfillment of its warranty obligation. A replacement product or part, including a user-installable part that has been installed in accordance with instructions provided by Eden Design, assumes the remaining warranty of the original product or ninety (90) days from the date of replacement or repair, whichever provides longer coverage for you. When a product or part is exchanged, any replacement item becomes your property and the replaced item becomes Eden Design's property. Parts provided by Eden Design in fulfillment of its warranty obligation must be used in products for which warranty service is claimed.

This warranty does not apply to all eventual installed PL-lamps